#### 3D-Con 2023 QooCam EGO Camera Workshop

Gene Mitofsky National Stereoscopic Association Photographic Society of America – 3D Division Star Ratings Director APSA PPSA International Stereoscopic Society Photo West Arizona Chicago Stereo Camera Club Co-host, 3D-Con 2022-3 SSA Convention Exhibition

The following are my own observations, solutions and procedures and I am sure there are other ideas, opinions, and ways of doing things with the camera and any software mentioned (not endorsed).



Hi Everyone,

Here's Jiawei, CGO of Kandao., CGO of Kandao. We are so honored to join 3D-Con again and have Gene representing Kandao to share QooCam EGO, a viewer-integrated 3D camera.

We are a high-tech company creating innovative imaging products, and a pioneer in the field of 3D VR cameras, VR technology, and Ultra-HD video cameras. The first 3D camera we released was Kandao Obsidian. It won the CES Best of Innovation awards with its high-quality performance, professional depth mapping algorithm, and user-friendly workflow. QooCam EGO is our endeavor in the consumer market to lower the threshold for enjoying 3D photography, it comes with a viewer to allow users to enjoy 3D videos and photos right after shooting. For this year's 3D-Con, we provide one free QooCam EGO as a giveaway and coupons for every attendee.

Thanks again for having us join this event. I am sure that 3D-Con 2023 would be a great success. Hope you enjoy the event!


# THE COMPANY

#### https://www.kandaovr.com/

Kandao is a VR research and hardware startup focused on creating next-generation imaging products, enriching the human life experience. Driven by the development of hardware and software, Kandao is a pioneer in VR technology, Ultra-HD video cameras, and video conferencing cameras. Founded in 2016, it is the first Chinese company honored by the CES Best of Innovation award in the digital imaging category, and the first company to have its 12K 3D VR camera used to live-stream in 8K VR.

Shenzhen Kandao Technology is a national high-tech enterprise, and is selected as one of the "little giant" enterprises by the Ministry of Industry and Information Technology. Adhering to the mission of "creating distinguished imaging products, enriching human life experience", and driven by the mutual development of hardware and software, Kandao is a pioneer in the field of VR technology, Ultra-HD video cameras and video conferencing cameras. We set a new record for being the first Chinese company honored by the CES Best of Innovation Award in the digital imaging category, and the first Chinese company that won Japan Good Design Best 100 in the camera category. Over the years, we've earned many international authoritative awards such as CES Innovation Awards, iF Design Awards, Red Dot Design Award, IDEA Design Award, Japan Good Design Award.





#### **Awards**

**iF DESIGN AWARD 2022** DESIGN AWARD is annually conferred by the iF International Forum Design, which is one of the world's most prestigious industrial design organization from Germany. The 3D camera, QooCam EGO which is released by Kandao in 2022, and Kandao Obsidian Pro are honored by iF DESIGN AWARD 2022 for their unique idea of design and their outstanding functions.

**The Red Dot Design Award 2022** The Red Dot Design Award was organized by Design Zentrum Nordrhein Westfalen, the most prestigious design association in Europe, in 1995. It is known as one of the four world's major design awards with "iF Design Award", "International Design Excellence Awards (IDEA)" and "Good Design Award".

**IDEA** The International Design Excellence Awards (IDEA), established in 1980 by the Industrial Designers Society of America, enjoys a worldwide reputation. Its rigorous evaluation criteria includes design innovation, user benefit, social impact, etc. Kandao Obsidian Pro, a 12K 3D film-level VR camera, is the honoree of the IDEA Bronze Award; Kandao Meeting Pro 360°, an intelligent video conferencing camera, wins the Best in Show Award.

**CES Innovation Awards 2022** CES 2022 Innovation Awards is an influential competition honoring remarkable design and engineering in 27 product categories. All submissions are rigidly reviewed by 83 leading experts in consumer technology, industrial design, engineering, and media. Kandao Meeting S won the CES Innovation Awards 2022 for the perfect combination of innovative technology and appealing industrial design.

**Good Design Award** The Good Design Award, founded in 1957 by the Japan Institute of Design Promotion, has a history of nearly a half-century. It is recognized as the most authoritative and influential design award in Asia, known as the "Oriental Design Oscar

Award ". It is recognized as one of the 4 major international design awards along with the Red Dot Design Award, iF Design Awards, and the IDEA Design Award.

**Good Design Award 2021 Best 100** Japan Good Design Award, as one of the 4 major design awards in the world, attracted a total of 5835 products to hit the stage in 2021. Kandao Obsidian Pro stands out with superb craftsmanship and remarkable performance. It is our honor to be named Good Design Best 100 alongside globally well-known brands such as Canon, Sony, Fujifilm, and Sigma. This award made us the only Chinese camera enterprise that earned Best 100 during the past 46 years since foreign companies joined the competition.

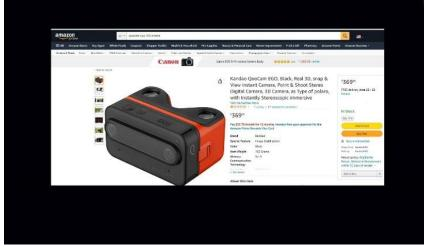
**iF Design Awards 2021** iF Design Awards, abbreviated as "iF", was established in 1953. The award is regularly held by iF Industrie Forum Design, the oldest industrial design organization in Germany. It is famous for its "independent, rigorous and reliable" award concept and aims to enhance the public's understanding of design. Kandao Meeting Pro won the iF Design Awards 2021 for its unique design style and exquisite craftsmanship.

**CES Innovation Awards 2021** CES Innovation Awards is set for 29 categories of consumer electronic products to recognize the outstanding achievements of consumer electronic products in design and engineering. It is the most important award in CES exhibition. Kandao Meeting pro and Kandao Obsdian Pro won the CES Design Awards in 2021 with their unique design style, exquisite craftsmanship and top technology.

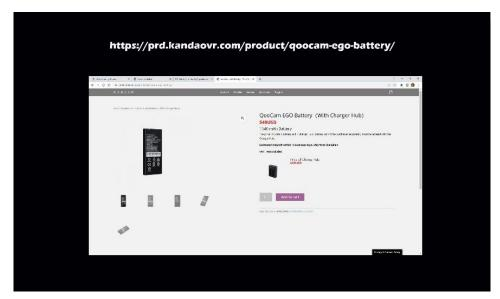
**The Red Dot Design Awards 2021** The Red Dot Design Awards is recognized as an international symbol of creativity and design. Winning the award means that the appearance and texture of products have won the most authoritative "Quality Assurance". Kandao Meeting Pro won the 2021 red dot design award for its excellent performance, exquisite workmanship and proud quality. FIRMWARE Updates







# ACCESSORIES







A way to make the button easier to push.

Just some cheepy and cheezy plastic dazzle found in most craft stores. I use them on all my camera accessories to





"I have used an external Power Grip without the battery installed (see photo below). Have not used it to charge the camera." continuous runtime than the internal battery (6000 mAh vs 1340 mAh)

Dean Zwikel


Amazon \$22 Vidpro PG-6X Rechargeable Batter, Hand Grip - Selfie Charging Stick - Powerbank Extension Rod Kit Includes Detachable Bracket USB Cable Smartphone Clamp Compatible with Action Cameras Phones & More



EGO internal battery = 1340 mAH, PG 6X Handle/battery = 6000 mAH Make sure to get the exact chip they recommend, this chip is the most successful when updating the camera. You can purchase the camera or better yet, purchase the "kit" which included the correct chip.

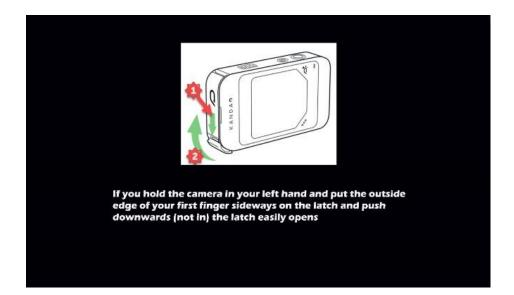
# **THE CAMERA - GETTNG STARTED**






The hatch is in fact in two parts: you have first to slide down the bottom part (green arrow #1) then lift the door upwards (second green arrow)

If you hold the camera in your left hand and put the outside edge of your first finger sideways on the latch and push downwards (not in) the latch easily opens





Using a Sandisk Ultra 128GB Micro SD card, I was able to record for 3

hours 26 minutes continuously in 4K.



< Settings	tợ:	Settings	ţŲ.
		Battery Saved	OFF >
Camera	(deml5 >	Co Auto Lock	
🗢 Wi-Fi	OFF >	ථ Auto Shutdown	Never ,
D Battery Saved	OFF >	端 Auto-Stop Rec Temp	>
		I Gridlines	OFF
	+		
<ul><li>Settings</li><li>Date/Time</li></ul>	ų >	C Settings	ţ.
	Q > English >		
① Date/Time	C > English > >	Auto-Stop Rec Temp	$\rightarrow$
<ul><li>⑦ Date/Time</li><li>● Language</li></ul>	C English > > >	➡ Auto-Stop кес iemp ⊞ Gridlines	OFF >



CAMERA SETTINGS (RECOMMENDATIONS)



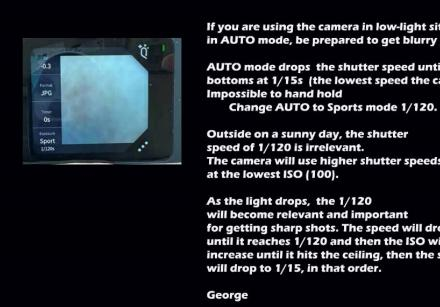
Auto Lock turns the screen off, as fast as 1 min. Touching the power button turns it on and the camera is ready to shoot right away.

Auto Shutdown turns the camera off. The fastest time is 5 minutes, I am using 10.

I do not turn the camera off, just put it in my pocket. I might pull it out in a minute or two, it is ready to take pictures. If I don't take a picture for 10 minutes, then it will shut off and I have to go through the lengthy turn on process.

This seems to be a good compromise between saving battery and having the camera ready to shoot. Experiment to find your own best settings.

George



If you are using the camera in low-light situations in AUTO mode, be prepared to get blurry pictures.

AUTO mode drops the shutter speed until it bottoms at 1/15s (the lowest speed the camera uses).

The camera will use higher shutter speeds

for getting sharp shots. The speed will drop until it reaches 1/120 and then the ISO will increase until it hits the ceiling, then the speed

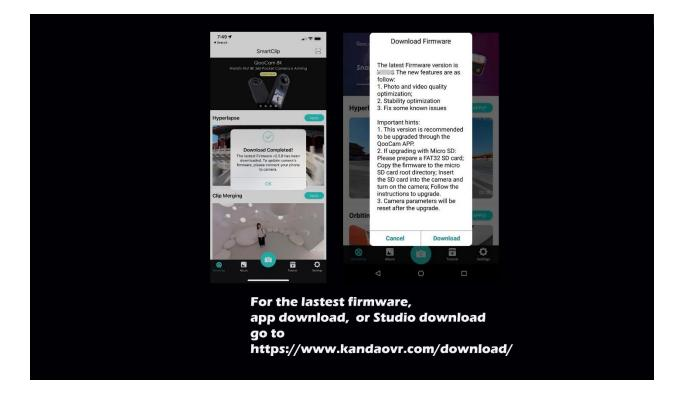
### Internet



 Go to settings and make sure Wi-Fi is on
Wait a minute or two for all the nearby Wi-Fi signals to appear
Choose your netowrk or cell phone hot spot and put in the password.

To link to the app on your cell phone 1. Go to Settings and turn on hotspot 2. Give the Hotspot a name and password.

CONNECTING THE CAMERA TO THE INTERNET



QooCam EGO's YouTube Metadata Injector					
	QooCam EGO's YouTube Metadata Injector				

A tool for QooCam EGO's users to add Metadata before uploading videos to YouTube.

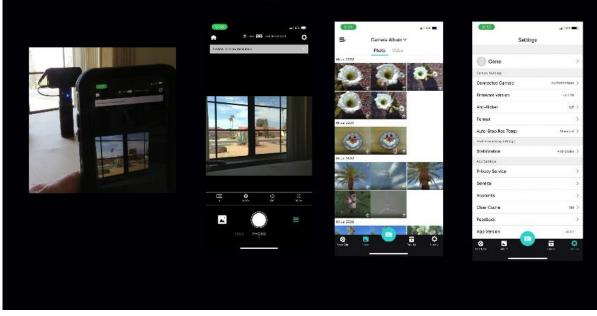


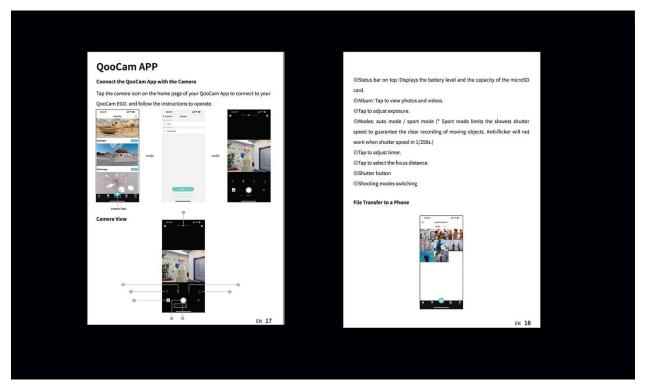
WINDOWS\_EXE 1.0.0 2022-07-22

) Ma	IC OS
A 0 - 10	
	a wo

MAC OS 1.0.0 2022-07-22

### **IPHONE app for EGO Camera**





One handy feature is you can use your app as a remote trigger.

### Shooting

#### TIPS TO SHOOT SHARPER PHOTOS WITH QOOCAM EGO

1. The camera is very lite so slight hand movements can affect the focus. The default setting is" AUTO". (If you choose sport mode, the slowest shutter speed and I use it only for indoor photography. Use "SPORT" mode for most photography.

2. The shutter dot requires only a VERY slight touch to trigger the shutter. If you don't have a very light touch, I recommend using the 3 sec. timer and possibly a tripod if possible.

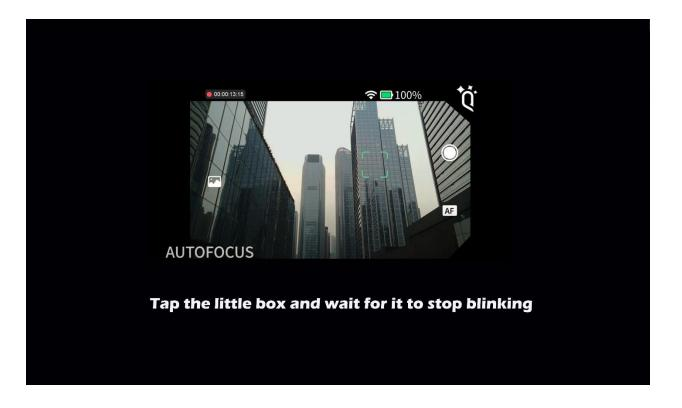
**3.** Plan ahead. The camera shoots at 28mm so compose your shots and consider cropping in post production.

4. Autofocus is really selective focus. You can use autofocus or manual focus ( for manual I use 1 less than maximum for landscape and 1 more than the more than minimum for close up, but use autofocus.



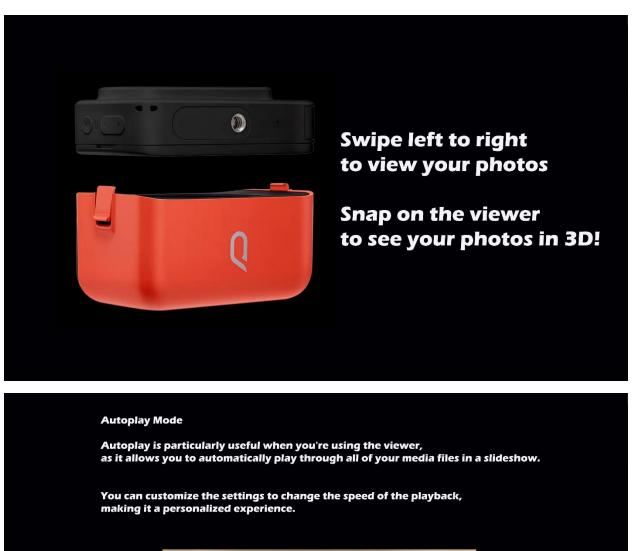
Swipe from right distance setting or Auto (select) focus

Select the suitable focus settings according to the distance from the subject.



Swipe up Auto is set at 1/15 sec Sport setting is the best for handheld

### Viewing







You can view your EGO videos (Anaglyph) with VLC Media Player (free) Open VLC, Media - Open

choose your mp4 file (in a folder already transfered from camera to computer)

Change settings.....

Tools - Effects and Filter Video Effects - Advanced Anaglyph 3D, Close

Video (main menu) Aspect ratio 16:9 or 4:3

### Saving

#### SAVE YOUR PHOTOS

File transfer –

Go to settings, change USB from charge to transfer (camera will reboot).

Plug cable into computer, directory will pop up. Copy files to any drive/directory/folder you want.

Extremely fast transfer.

Another way is to remove the microchip insert it into an adapter and insert into a computer.

### SHARING



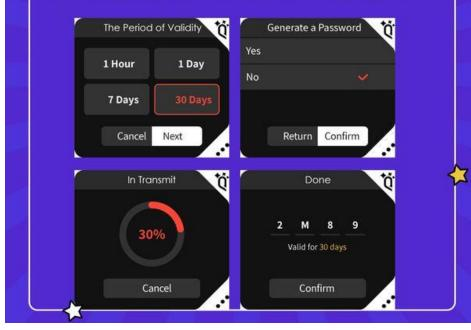
Our Video-talkie in-cam chatroom lets you send video to your EGO partner without connecting the phone, or you can share your fantastic work with all users via QooCam app. Sharing photos and videos

Share by uploading to the cloud and generating the unique PIN code

Connect your camera to the Internet via through a network or thought your cell phone's hot spot

#### • Tips for Generating PIN Code:

 Select a video/photo, then tap the three-dot at the bottom right corner and share.
Set a valid period as 30 days and confirm.





1.You can find Kandao VR Mini-program on WeChat or you can visit the corresponding website at <u>https://wechat.kandaovr.com/</u> if you don't use it.

2.Login with your QooCam EGO account.

3.Click on "Publish" in the navigation bar and select "3D Content" on the page that appears.

Kandao VR	English -	Login	2	English -	Publish	8	English -
QooCam EGO User Manual		QooCan Viewer-Inlegrated				3D Content	
Enterprise QooCam 8K User Manual		Password: Pl	lease input your email Lease input your passwo Login er Forgot	password?		Click on if	
Guide Sample	Publish User	Guide	Sample Pub		Guide	Sample Publish	8 User

4.Fill in the "Album Name" (not necessary) and upload your MP4/JPG format videos/images from your PC or mobile device by clicking on "Upload from device

#### album." 5. Once the files are uploaded, click on "Publish" to complete the upload.

Publish 3D Content	English -	Publish 3D Content	:	English 👻	Publish 3D Content	English 👻
Album Name: My Album		Album Name: My A	lbum		Album Name: My Album	
Upload from device album Please upload side-by-side 3D material in JPG/MPA	4 format 0/100		ontinue Upload ay-side 3D material in JPC	j/MP4 format 3/100	Upload from device a Please upload side-by-side 3D material Publish successfu	in JPG/MP4 format
Publish			Publish		Publish	
Back			Back		Back	

6.After successful publishing, you can find all the albums you have uploaded on the User page. Each album comes with a 4-digit sharing code. You can edit or delete albums as needed.

My Account		English -	Му Ассо	ount		English 👻
Kandao_y2lnY5 Cloud space capacit	ty (0.1G/5G 2%)	1 >	Q	Kandao_y2lnY5 Cloud space capacity (0.1G	/5G 2%)	>
Q Enter the	e album name to search		Q	Enter the album	n name to search	
	My Album Amount of contret: 3 Publish date: 2023-03 Share code: 6FB7 Share More No more	3-29		Ar Pu	y Album nount of content: 3 bilish date: 2023-03- are code: 6F87 Share More ore	-29
Guide Sample	Publish	<u>8</u> User	Guide	Sample	A Publish	<u>A</u> User

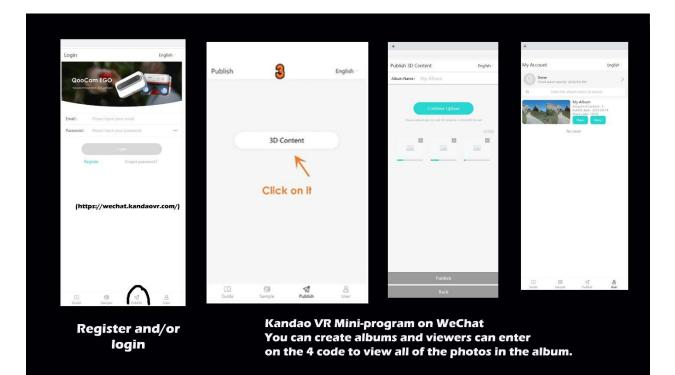


7.Turn on your QooCam EGO and connect to Wi-Fi or Hotspot. Swipe down from the top of the screen and tap on the download icon. Enter the sharing code, and you can enjoy the content you uploaded.

2023/03/30 17:1	2	ţ.	I	<	Sharing Code	ţ, I
<b>(</b>	A	Ò.			ertyui	ор
0	4			as ûz		k l
	-			?123	Confirm	

This method, suggested by QooCam EGO's CEO Dan Chen, is a quick and easy solution that saves time and is convenient especially when you want to view 3D content on the EGO after post-production with other software.

It's a great way to share your QooCam EGO content with your friends and family, or even with the wider QooCam Community. Happy sharing with just a few clicks!



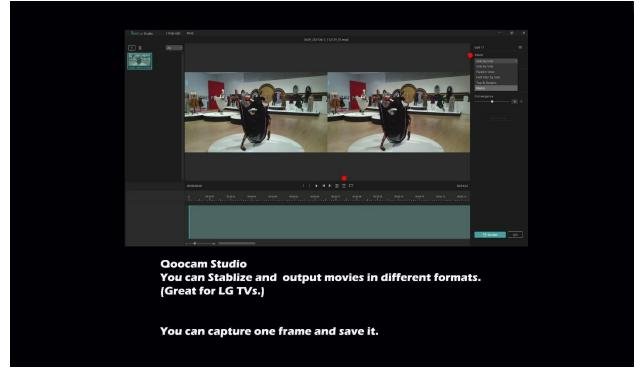
# **Video Stabilization**



After recording the video, tap the three-dot button at the bottom right corner and select "Anti-shake" to stabilize your video.

## **Qoocam Studio**

#### https://www.kandaovr.com/download/

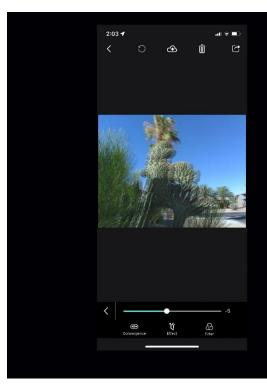




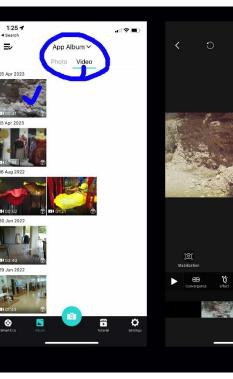
# **Other Adjustments and Exporting**

Ð

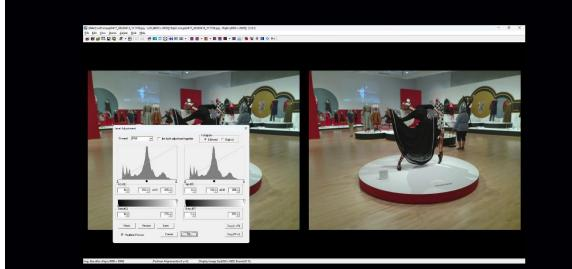
前



Form the app, you can adjust your image. You can align (convergence), add effects and/or filters. Then you can export them into your phone's storage.

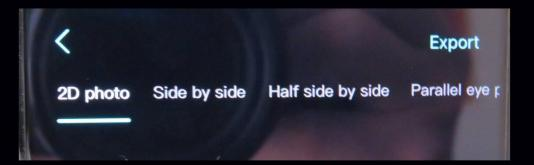


From the app album (top choices) choose the video and then do adjustments and then export (top right)



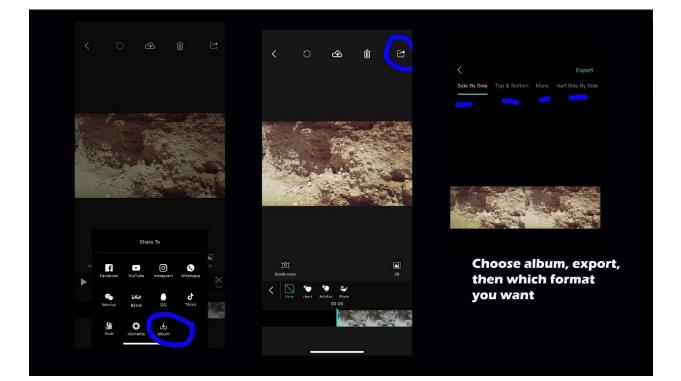
l used Stereophoto Maker for alignment, setting the window and color adjustments.

#### **Export Choices**

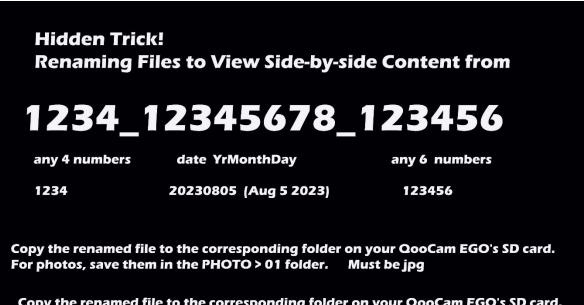


Exporting a video from the App, you have several choices.

Half side by side is best for the LG 3D TV Sometimes you want to convert and share your video in 2D



### **RENAMING OTHER PHOTOS**



Copy the renamed file to the corresponding folder on your QooCam EGO's SD card. For videos, save them in the VIDEO > 01 folder. Must be mp4

# Additional tips and procedures

For pictures

- Connect EGO to computer by wire (or chip)
- Copy from EGO folder to Computer folder
- Open Stereo Photomaker to align, etc and output as MPO Or in the Q app, convergence.

For video - To stabilized mp4 video

- copy from EGO folder to Computer folder
- Open QooStudio to stabilize and render mp4

Magix software will export to an anaglyph format.

- Download to computer, then with Qoostudio, stabilize the video
- Load the mp4 into Magix , and in the popup choose "don't activate 360"
- Highlight the video in the timeline, go to effects Video objects, then 3D, then properties
- In the right side popup, choose SBS full width, left first
- Then export mp4 and choose anaglyph (or many other choices)

For half frame LG TV -Two methods

- with Magix movie software
- through EGO software and app.

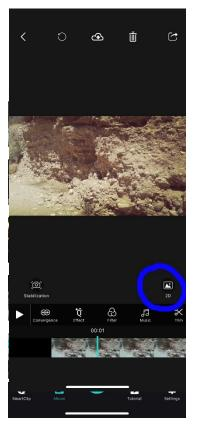
Connecting EGO to cell phone app

- Go to videos, hold to check, choose camera album (top) and download (to app)
- On app, on top, pull down for APP ALBUM
- Tap to go to edit (upper left icon)
- Click the share icon, then choose album
- Next screen will ask for format, choose what format you want (half, sbs, etc)
- It will export to your cellphone albums
- Then transfer from cell phone to computer

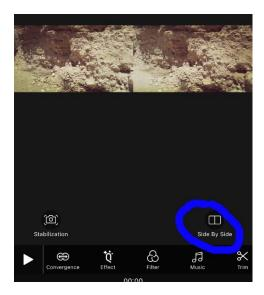
Load Magix to convert to anaglyph

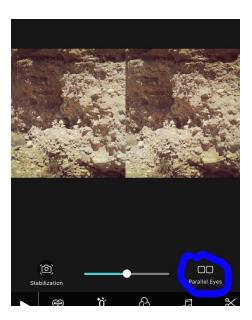
Export from app to Iphone (then from Iphone to compter)

After connecting the camera to the app and saving the video, go to the app, and from the top, pick video album, and select video. Half frame is for LG 3D TV

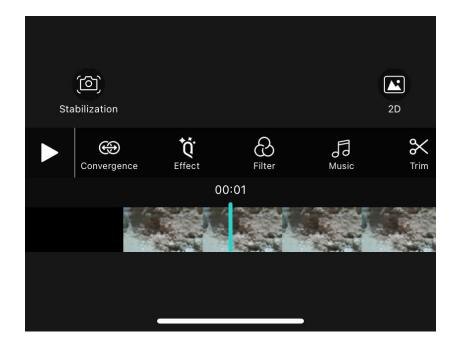


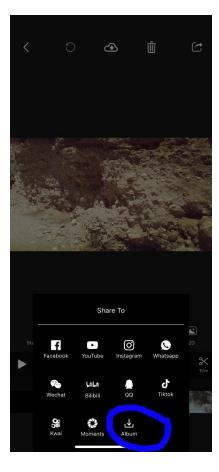
#### You can change the view from 2D, to Parallel to SBS

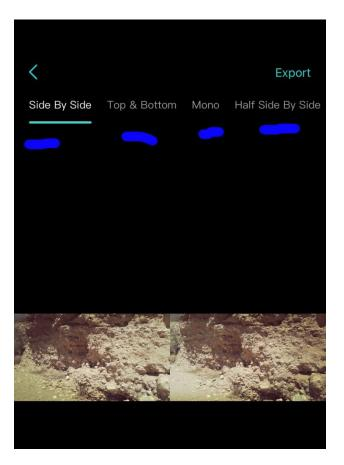


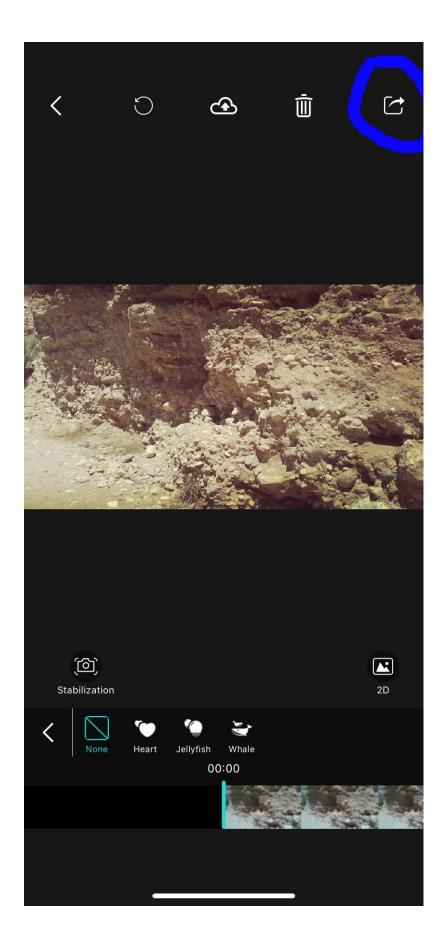


# Other adjustment options









### For LG TV half frame



#### SAVE YOUR PHOTOS

File transfer –

Go to settings, change USB from charge to transfer (camera will reboot).


Plug cable into computer, directory will pop up. Copy files to any drive/directory/folder you want.

Extremely fast transfer.

Another way is to remove the microchip insert it into an adapter and insert into a computer.

#### ALIGNING

You can use the app or Stereo Photomaker



# LINKS

Kandao company ad <u>https://prd.kandaovr.com/product/qoocam-</u> ego/?gclid=CjwKCAjw\_ISWBhBkEiwAdqxb9mH3lueKR26IDMKkTV\_vTsYQN37F3c LiRepOaKDOKkKQZs4MJUDmeRoCc48QAvD\_BwE

EGO camera Launch https://youtu.be/WA2n4DYbIAI

EGO camera quick start manual and video <u>https://www.kandaovr.com/user-guide/</u>

Stereoscopic Blog <u>https://stereoscopy.blog/2022/06/08/straight-from-the-box-review-goocam-ego-a-new-digital-stereo-3d-camera/</u>

https://stereoscopy.blog/category/cameras/

#### Firmware update

https://www.kandaovr.com/download/index.html

Yuqing Guo review <a href="https://www.youtube.com/watch?v=IT6l6-WTAf4&t=44s">https://www.youtube.com/watch?v=IT6l6-WTAf4&t=44s</a>

https://www.youtube.com/watch?v=IJpO5LVD6vs&t=564s

New features <a href="https://www.youtube.com/watch?v=IJpO5LVD6vs">https://www.youtube.com/watch?v=IJpO5LVD6vs</a>

EGO review <u>https://petapixel.com/2022/02/08/the-kandao-qoocam-ego-shoots-and-displays-3d-photos/</u>

EGO Iphone app <u>https://www.youtube.com/watch?v=99-WP8Hqw7I</u>

EGO Sharing https://ww0.kandaovr.com/resource/ego\_to\_ego\_en.mp4

WhChat batch sharing https://us.kandaovr.com/blogs/news/file-sharing-in-qoocamcommunity?fbclid=IwAR2ISywIg5y3PxHfptE69hVbv4dLUCEINWU-hVeqIPxFf-JIJMRNsEF0R9w

https://wechat.kandaovr.com/

New Features <u>https://us.kandaovr.com/blogs/news/new-firmware-for-qoocam-ego</u>

Quick start instructions <a href="https://youtu.be/NxcTwyPKp50">https://youtu.be/NxcTwyPKp50</a>

Mgiguser camera review https://www.youtube.com/watch?v=AofZsdkMw9A

Shotting tips https://us.kandaovr.com/blogs/news/shoot-sharper-photos-with-qoocam-ego

Update <u>https://us.kandaovr.com/blogs/news/new-firmware-for-qoocam-ego</u>

Firmware video https://www.youtube.com/watch?v=xnrtIKTnjig